## March 2024

## **GREEN TECH PORTFOLIO CHF (E) \***



Last Month

YTD

**CUMULATIVE MONTHLY RETURNS** 

3.00%

11.46%

1 Yr

**Total Return Cumulative** 

18.98%

# 66.87%

## STRATEGY DESCRIPTION

Periodically 25 of the best stocks within the Green Technology sector are selected based on quality, value and momentum. The portfolio applies a momentum based selling discipline and reinvests the resulting cash only at the next rebalancing date. We exercise an uncompromising approach within the ESG concept, by investing only in companies that have a measurable impact in addressing the environmental challenges of our planet with innovative technologies.

#### **GENERAL INFORMATION**

Price / Unit	CHF 166.85
ISIN	CH04 2981 0747
Liquidity	Intraday
Minimum Investment	1 Unit
Investment Manager	Global Strategic Capital
Issuer	ZKB (AAA Rating)
Management Fee	1.0%
Issuer Fee	0.3%
*Fremdwährungen	abgesichert
Website	www.globalstrategic.ch

#### MONTHLY PERFORMANCE

80%								
60%								S
40%		$\wedge$	, I	~~~~~~~~~~~~~~~~~~~~~~~~~~~~~~~~~~~~~~	$\Delta$	$\sim$	$\sim$	$\mathcal{P}_{\mathcal{P}}$
20%	$\sim$		ہے	V - <	$\sim$			
0%		$\int$			-	0 0		
-20%	/							
-40%								
	1		1		1	1		
	Jul	2021	Jul	2022	Jul	2023	Jul	2024
Green Te	Jul ech Portfolio CHF			<b>2022</b> /orld – USD (Se			Jul orld – CHF (Source	
Green Te								e: MSCI)
Green Tech Port	ech Portfolio CHF	(E) *	MSCI W	/orld – USD (Se	ource: MSCI)	MSCI Wo	orld – CHF (Source	e: MSCI) Cumulative

16.22%

16.22%

#### **RETURN STATISTICS**

MSCI World - CHF (Source: MSCI)

Last Month	3.00%
Year To Date	11.46%
3 Month ROR	11.46%
12 Months ROR	18.98%
36 Month ROR	23.33%
Total Return Cumulative	66.87%
Total Return Annualized	12.29%
Winning Months (%)	58.49%
Average Winning Month	3.87%

## **RETURN STATISTICS**

14.73%

37.64%

21.29%

Sharpe Ratio	0.84
Sortino Ratio	1.35
Max Drawdown (Monthly)	-22.17%
Correlation vs. MSCI World – USD (Source: MSCI)	0.60
Standard Deviation Monthly	4.37%
Downside Deviation	2.49%
Beta	0.48
VaR Historical	-5.09
Average Losing Month	-2.89%

	Jan	Feb	Mar	Apr	Мау	Jun	Jul	Aug	Sep	Oct	Nov	Dec	Year
2024	1.22	6.91	3.00										11.46
2023	3.72	0.54	-0.11	-2.16	0.78	5.25	0.34	-0.76	-2.68	-2.92	3.65	5.48	11.19
2022	-9.54	-0.34	-0.40	-0.94	0.14	-9.49	13.54	3.53	-3.45	-0.52	4.45	-3.32	-8.08
2021	7.81	-4.31	-3.84	-0.72	1.85	1.61	4.62	2.98	-3.60	2.57	2.46	-3.46	7.40
2020	4.96	-2.50	-5.09	1.29	10.39	-0.16	5.36	4.29	-3.34	0.66	5.66	7.19	31.29
2019											0.65	3.22	3.89

## March 2024

# **GREEN TECH PORTFOLIO CHF (E) \***



#### **RETURN REPORT**

**DRAWDOWN REPORT** 

-22.17%

-8.65%

-7.46%

-3.60%

-3.34%

No.

1

2

3

4

5

Depth (%) Length (Months) Recovery (Months)

7

3

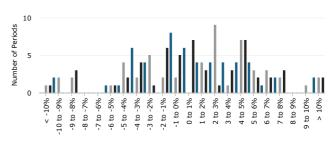
2

1

1

Period	Best	Worst	Average	Median	Last
1 Month	13.54%	-9.54%	1.07%	0.66%	3.00%
3 Months	22.10%	-12.97%	2.98%	2.81%	11.46%
6 Months	23.90%	-19.38%	5.26%	4.88%	18.30%
1 Year	34.85%	-15.05%	9.75%	7.01%	18.98%
2 Years	50.76%	-7.53%	12.44%	10.08%	26.86%
3 Years	39.00%	3.06%	23.39%	23.19%	23.33%
5 Years	-	-	-	-	-

#### **DISTRIBUTION OF MONTHLY RETURNS**



Green Tech Portfolio CHF (E) \* MSCI World - USD (Source: MSCI)

MSCI World - CHF (Source: MSCI)

#### DRAWDOWN

Start date

12/2021

02/2021

02/2020

09/2021

09/2020

20

4

2

2

2

End date

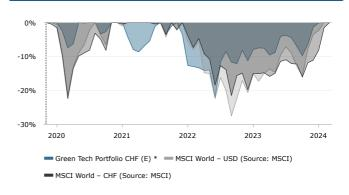
02/2024

08/2021

05/2020

11/2021

11/2020

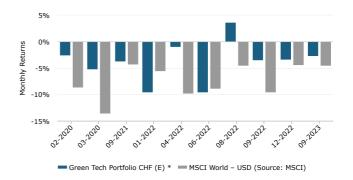


## **12 MONTH ROLLING ROR**

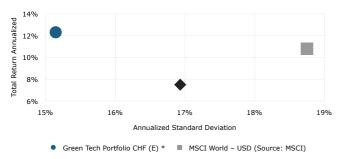


MSCI World - CHF (Source: MSCI)

## DOWN CAPTURE VS. MSCI WORLD - USD (SOURCE: MSCI)



#### **RISK/RETURN COMPARISON**



MSCI World – CHF (Source: MSCI)

### **VOLATILITY (12 MONTHS ROLLING)**



MSCI World - CHF (Source: MSCI)

## **GREEN TECH PORTFOLIO CHF (E) \***



#### Significant Risks for Investors

Obligations under these Structured Products constitute direct, unconditional and unsecured obligations of the Issuer and rank pari passu with other direct, unconditional and unsecured obligations of the Issuer. The value of the Structured Product does not only depend on the performance of the Underlying and other developments in the financial markets, but also on the solvency of the Issuer, which may change during the term of this Structured Product. Structured Products are complex financial instruments, which entail considerable risks and, accordingly, are only suitable for investors who have the requisite knowledge and experience and understand thoroughly the risks connected with an investment in these structured products and are capable of bearing the economic risks. ZKB Tracker Certificate Dynamic is an investment product whose price fluctuates to the same degree as the Underlying less any Fees. Depending on price trends, the price of a ZKB Tracker Certificate Dynamic could fall below the Issue Price. The risk profile of the ZKB Tracker Certificate Dynamic corresponds to that of the Underlying. The ZKB Tracker Certificate Dynamic is denominated in USD. The investor bears all the risks in connection with a possible exchange rate risk between the product currency, the currency of the components of the Underlying, and his reference currency. If an Extraordinary Event occurs in relation to the Underlying/a component of the Underlying, which makes it impossible or particularly cumbersome for the Issuer, to fulfil I its obligations under the Structured Products or to calculate the value of the Structured Products, the Issuer shall at its own discretion take all the necessary actions and, if necessary may modify the terms and conditions of these Structured Products at its own discretion in such way, that the economic value of the Structured Products after occurrence of the extraordinary event corresponds, to the extent possible, to the economic value of the Structured Products prior to the occurrence of the extraordinary event. If the Issuer determines, for whatever reason, that an adequate modi cation is not possible, the Issuer has the right to redeem the Structured Products early. If, due to the occurrence of a Market Disruption in relation to the Underlying/a component of the Underlying no market price can be determined, the Issuer or the Calculation Agent shall determine the market price of the Underlying/the component of the Underlying at its free discretion, considering the general market conditions and the last market price of relevant Underlying/component of the Underlying affected by the Market Disruption and has the right, if the Market Disruption persists on the Redemption Date, to postpone the Redemption Date to the rst Banking Day on which the Market Disruption has terminated. It shall make comparisons with the provisions laid down in the issuance programme, which shall take precedence. This provision shall apply accordingly to the determination of the value of the Structured Products, if the Underlying/a component of the Underlying is affected by a Market Disruption. The Issuer reserves the right of early termination in respect of all Structured Products issued under this issuance program for tax reasons (such as, e.g., in the situation in which the Issuer would be required on account of new tax laws to pay additional amounts which result from the withholding or deduction of current or future taxes, imposts, charges or fees, regardless of type), as well as in the case of limitations in respect of its activities as Issuer through new laws or administrative measures (e.g., if it is prohibited under supervisory law from issuing Structured Products). During the term of the Structured Product, changes in or substitution of the Underlying by the Calculation Agent can occur. In this case, it cannot be ruled out that such changes or substitutions will negatively affect the value of the Structured Product. Likewise, it cannot be ruled out that in the case of a Structured Product based on an index that changes in the composition of the index as a result of change or substitutions in respect of individual index components, for example, as a result of the withdrawal or addition of individual securities, may negatively in uence the price of the index and accordingly the value of the Structured Product. The selling restrictions contained in the Issuance Programme are applicable (EEA, U.S.A./U.S. persons, Guernsey in particular must this publication and the information contained within not be distributed and / or redistributed, used or relied upon, by any person (whether individual or entity) who may be a US person under Regulation S under the US Securities Act of 1933. US persons include any US resident; any corporation, company, partnership or other entity organized under any law of the United States; and other categories set out in Regulation S. The Issuer has not undertaken any actions to permit the public offering of the Structured Products or the possession or the distribution of any document produced in connection with the issuance of the Structured Products in any jurisdiction other than Switzerland. The distribution of these Final Terms or other documents produced in connection with the issuance of the Structured Products and the offering, sale and delivery of the Structured Products in certain jurisdictions may be restricted by law. Persons, which have received these Final Terms or any other documents produced in connection with the issuance of the Structured Products, such as the Issuance Programme, Termsheets, marketing or other selling material, are required by the Issuer to inform themselves about and to observe any such restrictions. This is not a recommendation to invest. In case you intend to invest please contact your bank.

#### **MSCI** Disclaimer

https://www.msci.com/notice-and-disclaimer-for-reporting-licenses